

NATIONAL TYPE EVALUATION PROGRAM

Certificate of Conformance for Weighing and Measuring Devices

For:

Indicating Element
Digital Electronic

Model: i-DT33P, i-DT33XW

n_{max}: 6000

Accuracy Class: III / III L

Submitted By:

Ohaus Corporation

7 Campus Drive Suite 310 Parsippany, NJ 07054 Tel: 973-377-9000 Ext 7088

Fax: 973-944-7177 Contact: Al Go

Email: <u>al.go@ohaus.com</u>
Web site: <u>www.ohaus.com</u>

Standard Features and Options

- Semi-Automatic (push button) Zero Setting Mechanism
- Programmable Tare
- Automatic Tare
- Power Saving: Automatic shut off and Auto screen off
- Automatic Zero Tracking (AZT)
- Semi-Automatic (push button) Tare
- Initial Zero Setting Mechanism (IZSM)
- Motion Detection
- Gross / Net Display
- Voltage: VAC (100 to 240) VDC (6 to 9)
- Unit Switching (lb, oz, kg, g, t, (lb: oz for postal use only))
- External Printer
- Communications: RS232, USB (Optional), ethernet interface (Optional)
- Plastic or stainless-steel housing
- Category 1 Sealing Method
- Center of Zero Annunciator
- Single Range or Multi-Interval
- Linearity calibration points
- Check weighing, Accumulation, Counting Mode is not "Legal for Trade"

This device was evaluated under the National Type Evaluation Program and was found to comply with the applicable technical requirements of "NIST Handbook 44: Specifications, Tolerances and Other Technical Requirements for Weighing and Measuring Devices." Evaluation results and device characteristics necessary for inspection and use in commerce are on the following pages.

Ivan Hankins

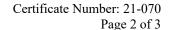
Chairman, NCWM, Inc.

Hal Punce

Hall Prince Committee Chair, NTEP Committee Issued: August 11, 2021

1135 M Street, Suite 110 / Lincoln, Nebraska 68508

The National Conference on Weights and Measures (NCWM) does not approve, recommend or endorse any proprietary product or material, either as a single item or as a class or group. Results shall not be used in advertising or sales promotion to indicate explicit or implicit endorsement of the product or material by the NCWM.







Ohaus Corporation

Indicating Element / i-DT33P, i-DT33XW

Application: A general purpose Indicating element for use with any NTEP certified and compatible weighing load receiving element.

<u>Identification</u>: All required markings are located on a self-destructive pressure sensitive label on the housing of the indicating element.

<u>Sealing</u>: Both models use a Category 1 sealing method. A physical wire security seal or pressure sensitive security seal can be used on both models of indicator preventing the housing from being separated and blocking access to the internal calibration switch. Please refer to sealing images in the examples of device section.

<u>Test Conditions</u>: The emphasis of the evaluation was on the device design, operation, performance, and compliance with influence factors. Two Ohaus indicating elements were submitted for evaluation the models were i-DT33P with a plastic housing and the i-DT33-XW with a stainless-steel housing. The indicators were interfaced with a load receiving element to verify compliance with zero, zone of uncertainty and motion detection requirements. A load cell simulator was interfaced to the devices, multiple increasing/decreasing tests were performed. The devices were tested over a temperature range of -10° C to 40° C (14° F to 104° F). Tests were conducted using AC and DC voltage at 5.2 VDC, 9 VDC, 9.9 VDC, 85 VAC, 120 VAC and 264 VAC and all applicable check list requirements were evaluated.

Evaluated By: J. Gibson (OH)

<u>Type Evaluation Criteria Used:</u> NIST Handbook 44 Specifications, Tolerances, and Other Technical Requirements for Weighing and Measuring Devices, 2020 Edition. NCWM Publication 14 Measuring Devices, 2021 Edition.

Conclusion: The results of the evaluation and information provided by the manufacturer indicate the device complies with applicable requirements.

Information Reviewed By: D. Flocken (NCWM)

Example(s) of Device:

Model: i-DT33XW Model: i-DT33P







Ohaus Corporation

Indicating Element / i-DT33P, i-DT33XW

Paper sealing and wire sealing for both models.



Figure 5-1. i-DT33P Wire Seal

Figure 5-2. i-DT33XW Wire Seal

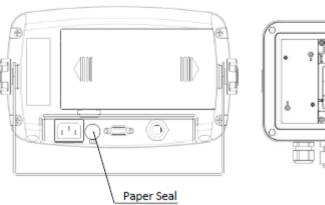


Figure 5-3. i-DT33P Paper Seal

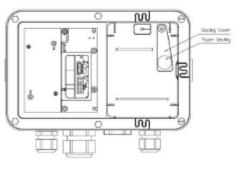


Figure 5-4. i-DT33XW Paper Seal